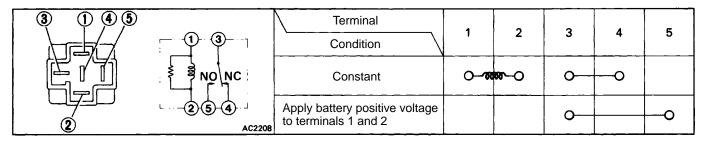
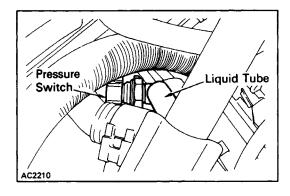
2. INSPECT A/C FAN RELAY NO. 2 CONTINUITY



If continuity is not as specified, replace the relay.

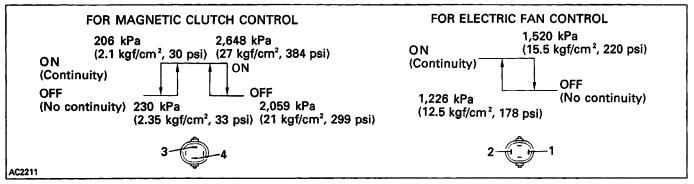
- INSPECT A/C FAN RELAY NO. 3 CONTINUITY See Magnetic Clutch Relay on page AC-43.
- INSPECT ENGINE MAIN RELAY
 See Heater Main Relay on page AC-43.

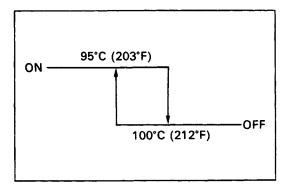


SWITCHES

INSPECTION OF PRESSURE SWITCH

- 1. DISCONNECT CONNECTOR OF PRESSURE SWITCH
- 2. INSPECT PRESSURE SWITCH
 - (a) Install the manifold gauge set.
 - (b) Observe the gauge reading.
 - (c) Check the continuity between two terminals of pressure switch shown in the below.





INSPECTION OF A/C ENGINE COOLANT TEMPERATURE SWITCH

- 1. DISCONNECT CONNECTOR OF A/C ENGINE COOLANT TEMPERATURE SWITCH
- 2. INSPECT A/C ENGINE COOLANT TEMPERATURE SWITCH

Check the continuity between terminal of the temperature switch and ground.