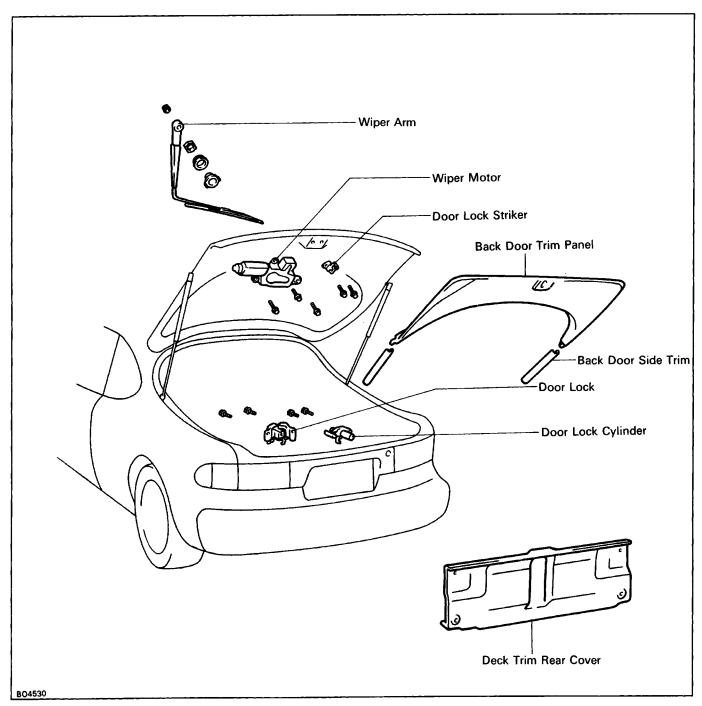
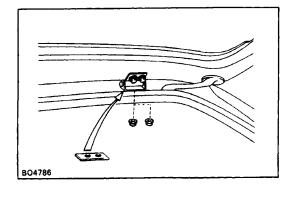
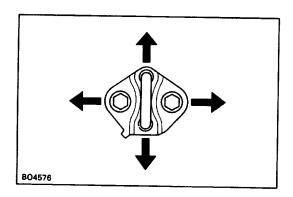
BACK DOOR (Liftback) COMPONENTS





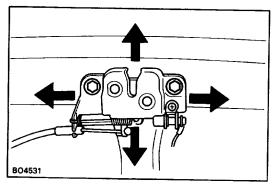
ADJUSTMENT OF BACK DOOR

- 1. ADJUST DOOR IN FORWARD/REARWARD AND LEFT/RIGHT DIRECTIONS
 - Adjust the door by loosening the hinge bolts.
- ADJUST DOOR IN VERTICAL DIRECTION
 Adjust the door by increasing or decreasing the number of the shims.



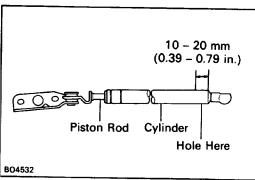
3. ADJUST DOOR LOCK STRIKER

- (a) Loosen the mounting bolts to adjust the lock striker.
- (b) Using a plastic hammer, tap the striker to adjust it.



4. ADJUST LOCK

- (a) Adjust the lock position by slightly loosening th¿¿ock mounting screws, and hitting the lock with a plastic hammer.
- (b) Tighten the lock mounting screws again.



Back Door Damper Stay

(See page BO-18)