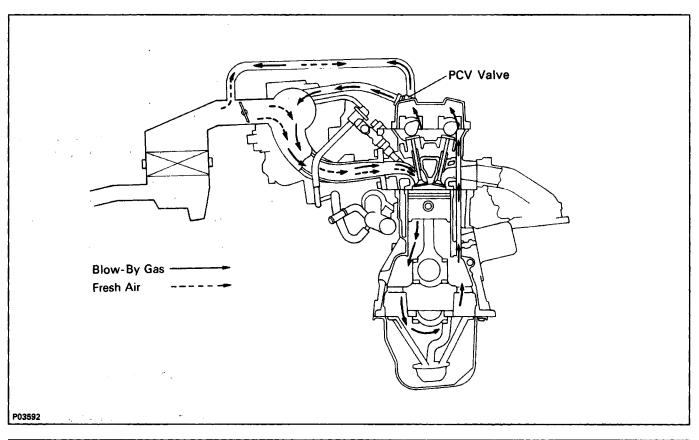
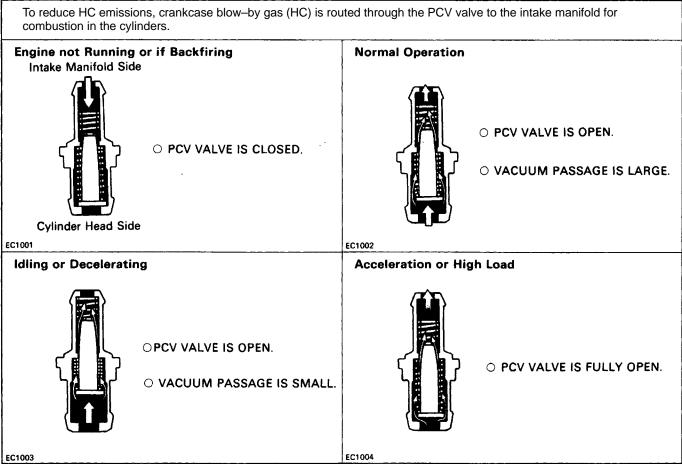
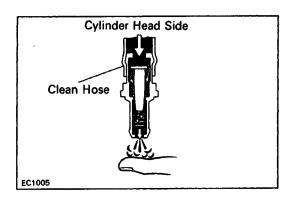
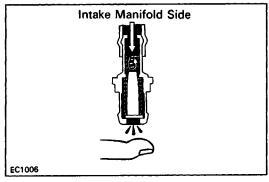
POSITIVE CRANKCASE VENTILATION (PCV) SYSTEM











- 1. REMOVE PCV VALVE
- 2. INSTALL CLEAN HOSE TO PCV VALVE
- 3. INSPECT PCV VALVE OPERATION
 - (a) Blow air into the cylinder head side, and check that air passes through easily.

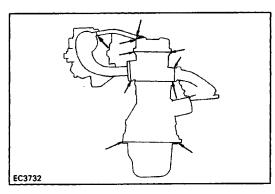
CAUTION: Do not suck air through the valve.

Petroleum substances inside the valve are harmful.

(b) Blow air into the intake manifold side, and check that air passes through with difficulty.

If operation is not as specified, replace the PCV valve.

- 4. REMOVE CLEAN HOSE FROM PCV VALVE
- 5. REINSTALL PCV VALVE



INSPECTION OF PCV HOSES AND CONNECTIONS

VISUALLY INSPECT HOSES, CONNECTIONS AND GASKETS

Check for cracks, leaks or damage.