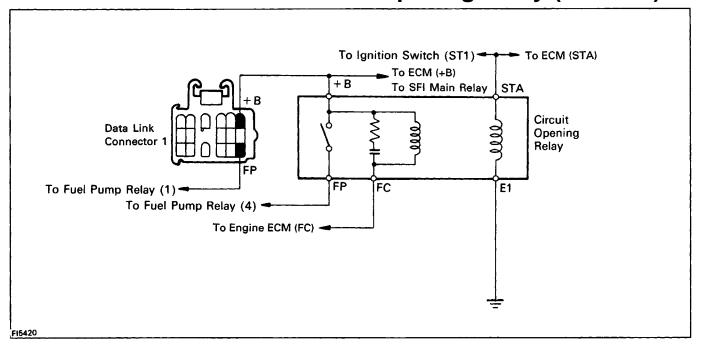
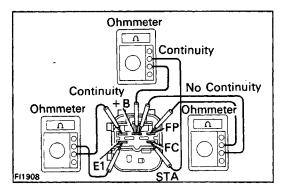
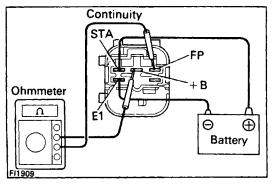
Circuit Opening Relay (3S-GTE)







INSPECTION OF CIRCUIT OPENING RELAY

1. INSPECT RELAY CONTINUITY

- (a) Using an ohmmeter, check that there is continuity between terminals STA and EI.
- (b) Check that there is continuity between terminals+ B and FC.
- (c) Check that there is no continuity between terminals + B and FP.

If continuity is not as specified, replace the relay.

2. INSPECT RELAY OPERATION

- (a) Apply battery voltage across terminals STA and E1.
- (b) Using an ohmmeter, check that there is continuity between terminals + B and FP.

If operation is not as specified, replace the relay.